Developing Effective Instructional Strategies for EMI Courses



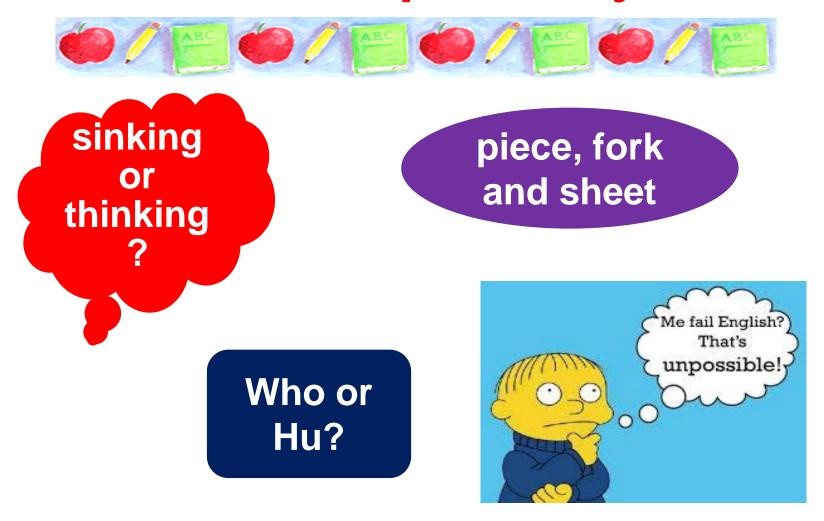
Taipei Medical University EMI Workshop

Jun. 26, 2015

藍蕾

Rae Lan, Ph.D. Director of Language Center
Department of Foreign Languages & Applied Linguistics
National Taipei University
Email: raelan@gm.ntpu.edu.tw

Warm-Up Activity



Video Clips on Language Learning



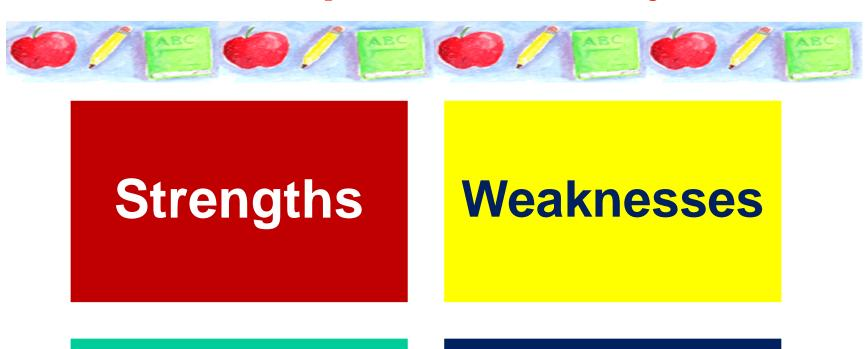
- The German Coast Guard Trainee
 http://www.youtube.com/watch?v=yR0IWICH3rY
- "Hu" Is The New Leader Of China http://www.youtube.com/watch?v=DZA4J1f_NFw
- The Italian Man Who went to Malta. http://www.youtube.com/watch?v=m1TnzCiUSI0
- YouTube.com In your Facebook
 http://www.youtube.com/watch?v=tvjls-fBFok

Presentation Outline



- Warm- up: SWCR self-analysis
- Factors Affecting the Success of EMI
- Strategies for Successful EMI
 Pre- , During-, and Post-
- Verbals and Nonverbals
- Experiences Sharing: Class Activities
- Do's and Don'ts for professional EMI
- Questions & Answers

Warm- up: SWCR Analysis



Challenges

Rewards

Factors Affecting Successful EMI



Teachers

- proficiency, beliefs, attitudes, experience, techniques, styles, personality, course type
- strengths & weaknesses

Students

 language proficiency, expectation, attitudes, learning styles, learning experience, personality, motivation and incentives

Administrative

- purpose and goals, top-down policy, placement, resources,
- Incentives for both teachers and students

Strategies for Successful EMI: Pre-



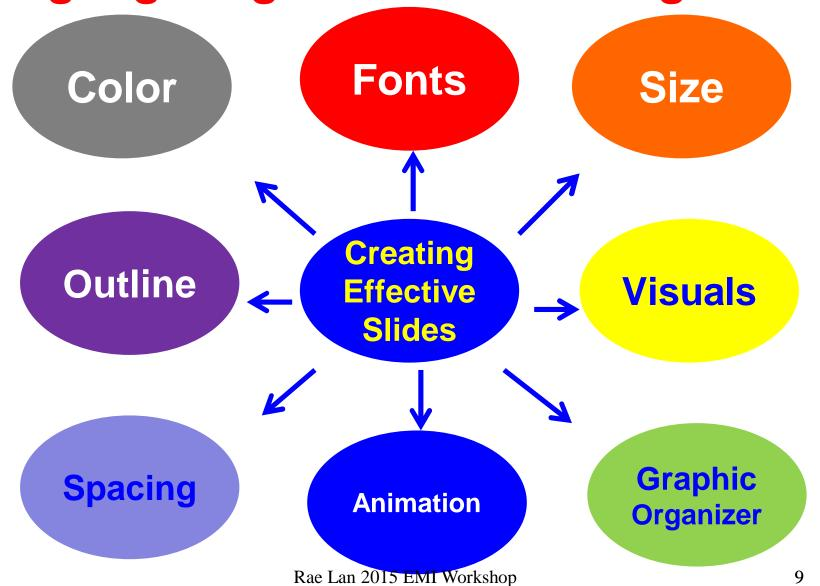
- Lecture → lecture discussion
- Student background information*
- Listening strategies training*
- Note-taking strategies training*
- Creating PPT slides & worksheets to scaffold
- Double check your language functions
 - Content knowledge (jargons/terminologies)
 - Instructional language (CALP)
 - **■**Social language (BISC)
- Making best use of digital learning platform
 - Submitting Thought Questions (preview)

Strategies for Successful EMI: During-



- Using attention grabbers (when/what)
- Applying warm-up activities
- Making effective time management
- Allowing pauses for Q-A, Pair-Group work
- Employing multimedia (YouTube)
- Highlighting your PPT CP skills
- Providing a variety of activities
- Fostering interdependence
- Spicing it up with a sense of humor
- Focusing on affective issues

Highlighting Your PPT Making Skills

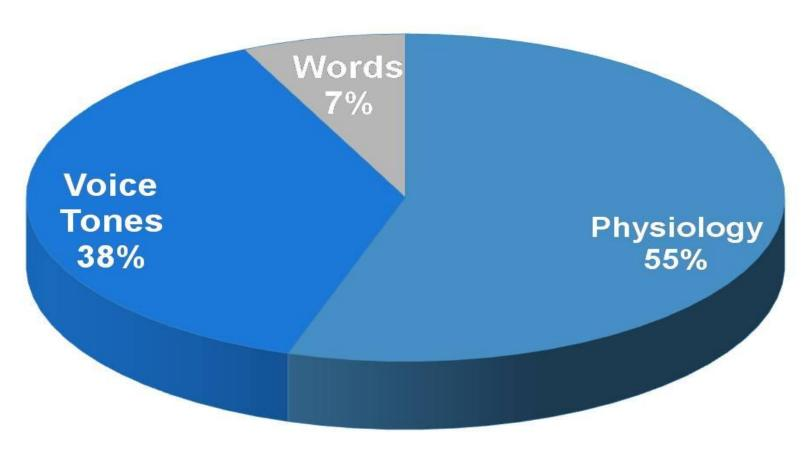


Presenting & Delivering Professionally

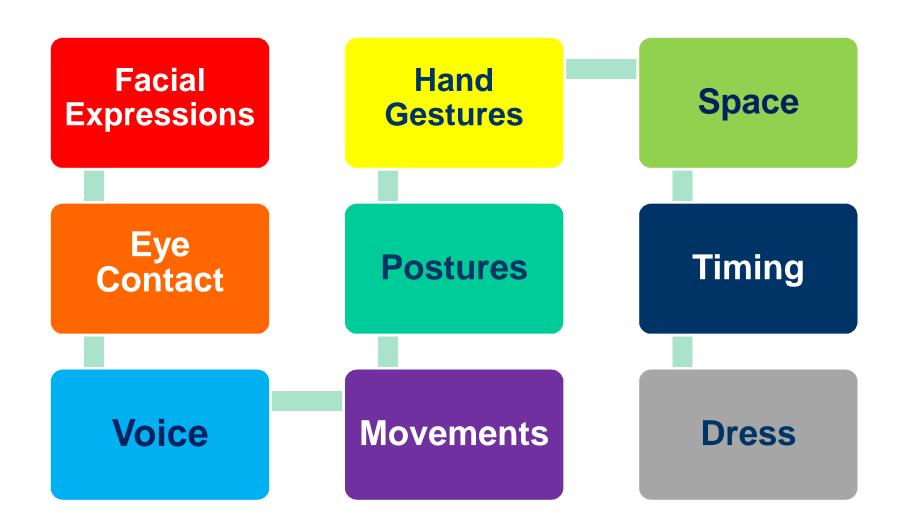


- ✓ Providing bilingual glossary if needed
- ✓ Avoiding reading to kill (A Taboo!!!)
- ✓ Adjusting your speed accordingly
- ✓ Using conjunctions properly
- ✓ Telling and showing
- √ Focusing on your and SS' non-verbals
 - voice · intonations · articulation
 - eye contact
 hand gestures
 - facial expressions
 body movement
- ✓ Achieving two way communication

Nonverbal Communication Counts!



Nonverbal Communication Counts!



Language Analysis



- ✓ Progressively facilitating comprehension by adopting scaffolds and routines
- ✓ Paraphrasing
- ✓ Allowing time for pause and questions
- ✓ Strategically code-switching between L1/L2
- ✓ Modeling and providing examples
- Encouraging ss to start practicing in pairs and small groups
- √ Training presentational strategies

Be a Fluent Speaker- Use Conjunctions



Functions	Examples	Functions	Examples
Addition	as well as, besides, in addition	Exemplifying	specifically, such as
Consequence	accordingly, as a result	Generalizing	generally speaking As a rule
Compare Contrast	likewise, on the contrary	Illustration	as an illustration, in this case
Direction	beyond, opposite, to the right	Similarity	moreover, correspondingly
Diversion	by the way, incidentally	Restatement	in other words, that is to say
Emphasis	above all, particularly	Sequence	at first, for now, meanwhile,
Exception	aside from, except	Summarizing	all in all, in summary, in short

Strategies for Successful EMI: Post-



- Summary activity before class dismissed
- Variations of homework assignments
 - Regular listening materials (TED.COM)
- Individual and team project
- Extra-credit work & positive learning
- Digital learning platform (DLC)
 - Keeping SS informed & updated
 - Supplementing learning materials
 - Showing your caring for their learning
 - Strategically playing Mean & Kind Rae Lan 2015 EMI Workshop

Experience Sharing: Activities



- Jig saw reading (variation: PPT work)
- Sharing & exchanging around groups
- Speaking in Groups of Four*
- Graphic organizer
- Creating worksheet *
- Asking Thought Questions*
 (Digital Learning Center)

http://lms.ntpu.edu.tw/course/20316

Do's for Professional EMI



- Preparation counts
- Confidence matters
- Showing caring in action
 - verbal praise
 small talk
- Professional advancement is key
 - informed, conduct & present research
 - Knowing both WHAT and HOW
- Display positive attitude for using English
- Challenging your ss to think critically

Don'ts for Professional EMI



- Don't hesitate to check out the right language
- Don't miss out opportunities to listen & speak
- Don't stop learning in your own fields
- Don't be bothered by things you can't change
- Don't overlook your own strengths
- Don't ignore your own weaknesses
- Don't disregard your students' needs
- Don't forget you learn and grow with students
- Don't resist to stretch your teaching style
- Don't ever give up your passion

Taking Actions

Policy
Makers
Authorities

Provide incentives, guidelines and on-going support Top-down AND bottom-up (support group)
Set up monitoring/evaluation mechanism

Teacher Development

Action research, research and presentations
Self-initiated support groups
Join EMI workshops for professional advancement

Students Learning

Provide strategy training for taking EMI courses Encourage SS to join English/Honor Programs Foster four-skill based ability by offering ESP courses

TED.COM



- Teach SS how to use the materials for content & language
- Select your speeches based on length and theme
- Richard St. John's 8 secrets of success

http://www.ted.com/talks/richard_st_john_s_8_secrets_of_success.html

Angela Lee Duckworth: The key to success?

Grithttp://www.ted.com/talks/angela_lee_duckworth_the_key_to_success_grit.html

Amy Cuddy- Your body language shapes who you are

http://www.ted.com/talks/amy_cuddy_your_body_language_shapes_who_you_are.html

Yang Lan: The generation that's remaking China

http://www.ted.com/talks/yang_lan.html

Further references



• The Effective of English-Only Instruction on English Listening Course

http://www.airitilibrary.com/searchdetail.aspx?DocIDs=19912455-201106-201107070013-201107070013-79-104

 English-only Instruction in Post-secondary Education in Taiwan: Voices from Students

ttp://www.airiti.com/teps/ec_en/ecjnlarticleView.aspx?jnlcattype=1&jnlptype=1&jnltype=1&jnliid=4000&issueiid=85296&atliid=1691330

英語授課技巧座談-林修葳教授(國立臺灣大學國企系)
 http://speech.ntu.edu.tw/sng/ci/index.php?c=User&m=vod_film&film_series=38&pager_PageID=6&film_sn=499

Effective Public Speaking Strategies



- Introducing the Toastmaster Public Speaking Skills:
 - http://www.youtube.com/watch?v=AykYRO5d_II
- Presenting like Steve Jobs http://www.youtube.com/watch?v=RHX-xnP_G5s
- The importance of Body Language in Presentations http://www.youtube.com/watch?v=lqqiDw58NSE
- Great openings and closings http://www.youtube.com/watch?v=NyE1Kz0e--0
- Overcoming nerves when giving a presentation http://www.youtube.com/watch?v=mbDipVRt5aE

BISC & CALP (Cummins, 1979)



Basic Interpersonal Communicative Skills

- Language skills needed in social situations on a daily basis
- Social interactions are usually context embedded and occur in a meaningful social context
- Not very demanding cognitively
- The language required is not specialized

BISC & CALP (Cummins, 1979)



Cognitive Academic Language Proficiency

- Refers to formal academic learning
- Includes listening, speaking, reading, and writing about subject area content material
- This level of language learning is essential for students to succeed in school
- Students need time and support to become proficient in academic areas.

BISC & CALP (Cummins, 1979)



Academic language acquisition isn't just the understanding of content area vocabulary. It includes skills such as comparing, classifying, synthesizing, evaluating, and inferring.

Academic language tasks are context reduced. Information is read from a textbook or presented by the teacher.



Questions & Answers

